
Indiana University of Pennsylvania Department of Counseling and Human Development

Practicum Planning Manual For Master's Degree Programs



Fall 2025

Important Note: Information contained in this manual is subject to change.

(Manual Revised 1-8-2025)

Department of Counseling and Human Development Practicum Manual Table of Contents

Contents

Overview of Practicum Experiences	3
A. Overview of Requirements	3
B. Additional Student Requirements:	8
C. Site and Site Supervisor Requirements:	9
D. Accruing Practicum Hours	9
Pre-Practicum Planning	10
On-Campus Practicum	10
Off-Campus Site Practicum	11
Site Supervisor Letter for Off-Campus Site	12
Elementary or Secondary School Counseling Practicum	12
Individual Counseling Practicum (Clinical Mental Health)	13
Group Counseling Practicum (Clinical Mental Health)	14
Appendices	15
Appendix A: Practicum Student Documents	16
Appendix B: Practicum Site Documents	
Appendix C: Supervisor Evaluation of Practicum Student	24
Appendix D: Student's Evaluation of Site Supervisor	25
Appendix E: Sample Practicum Log	
Appendix F: Required Practicum Informed Consent Form	27
Policies and Procedures Regarding Professional Liability Insurance and Clearances	28
Practicum Policies at Indiana Training Facility (In Person Sessions)	31
Practicum Policies at Pittsburgh East Training Facility (In-Person Sessions)	33
Practicum Policies for Training Facility (Telehealth Sessions)	
Screening Procedures for On-Campus Practicum	37
Individual Counseling Sessions	37
Group Counseling Sessions	38
Required Screening Consent Form for On-Campus Practicum	39
Required Informed Consent for Telehealth Sessions	40
Sample Volunteer Client Letter for On-Campus Practicum	
Critical Incident Response: Sequence Documentation Policy	
Student Removal from Practicum or Field Site: Policy and Process	
Reserving a Room for VALT Recording Sessions Using 25Live: Indiana	46
Reserving a Room for VALT Recording Sessions Using 25Live: Pittsburgh East	49
VALT Student User Guide	52

Overview of Practicum Experiences

Welcome to your Practicum experience! The practicum classes are designed to enhance your skills as you provide counseling to "real" clients/students. The IUP Department of Counseling and Human Development takes planning for this experience seriously, as Practicum is a crucial time of counseling skill development. This Practicum Planning Manual is designed to give you all the information that you need in order to successfully secure a Practicum site. The information/policies contained in this manual are subject to change based on unforeseen circumstances such as the pandemic.

A. Overview of Requirements (Courses listed below are subject to change)

School Counseling Practicum Experiences

All school counseling students are required to take two practicum classes that are required for Pre K-12 school counseling certification. These classes include: **COUN 667: Elementary School Counseling Practicum** and **COUN 659: Secondary School Counseling Practicum**. The course descriptions and requirements are listed below.

COUN 667: Elementary School Counseling Practicum Course Description

This course provides a 50-hour supervised clinical experience (20 direct hours) for school counselors in training to develop and utilize developmentally appropriate counseling skills and techniques with children ages 5-12. Emphasis is on developing a theoretical framework and applying the counseling skills necessary for facilitating individual and group counseling. Through group and individual/triadic supervision experiences, students will evaluate recorded sessions, conceptualize cases, and discuss approaches to client issues in order to assist in the academic, career, and personal/social growth of children. Prerequisites: COUN 617, COUN 621, COUN 637, COUN 639, COUN 720. Students must pass this practicum experience with a B or better in order to advance to field experience. Students enrolled in the M.A. Program are restricted from taking this course.

While the faculty supervisors (course instructors) will have different syllabi for this course, much of it will be identical. All students, regardless of the section, will have the same required hours, summative assignment, and necessary forms to complete for the Practicum experience. However, each faculty supervisor will also have her/his own course requirements.

Overview of Requirements for COUN 667: Elementary School Counseling Practicum		
Direct Service Minimum of 20 Hours on Site	Direct Service - Individual Counseling: 15 hours Direct Service - Group Counseling: 5 hours Elementary Age Students/Clients (12 and under)	
Indirect Service Minimum of 30 Hours	Group Supervision at the University (1.5 hours weekly) Individual or Triadic Supervision at the University (1.0 hour weekly) Individual Supervision at the Site (1.0 hour weekly) Other indirect contact activities (i.e. research, session preparation, note writing) Indirect Service Total: Approximately 30 hours	
TOTAL	Approximately 50 TOTAL clock hours for Elementary School Practicum	

- Indiana Campus This practicum is completed at an off-campus site location.
- Pittsburgh East This practicum is completed at an off-campus site location.

COUN 659: Secondary School Counseling Practicum Course Description

This course provides a 50-hour supervised clinical experience (20 direct hours) for school counselors in training to develop and utilize developmentally appropriate counseling skills and techniques with adolescents ages 13-21. Emphasis is on developing a theoretical framework and applying the counseling skills necessary for facilitating individual and group counseling. Through group and individual/triadic supervision experiences, students will evaluate recorded sessions, conceptualize cases, and discuss approaches to client issues in order to assist in the academic, career, and personal/social growth of adolescents. Prerequisites: COUN 617, COUN 621, COUN 637, COUN 639, COUN 720. Students must pass this practicum experience with a B or better in order to advance to field experience. Students enrolled in the M.A. program are restricted from taking this course.

While the faculty supervisors (course instructors) will have different syllabi for this course, much of it will be identical. All students, regardless of the section, will have the same required hours, summative assignment, and necessary forms to complete for the Practicum experience. However, each faculty supervisor will also have her/his own course requirements.

Overview of Requirements for COUN 659: Secondary School Counseling Practicum	
Direct Service Minimum of 20 Hours on Site	Direct Service (Individual Counseling): 15 hours Direct Service (Group Counseling): 5 hours Secondary Age Students/Clients (13-21)
Indirect Service Minimum of 30 Hours	Group Supervision at the University (1.5 hours weekly) Individual or Triadic Supervision at the University (1.0 hour weekly) Individual Supervision at the Site if placement is off-campus (1.0 hour weekly) Other indirect contact activities (i.e. research, session preparation, note writing) Indirect Service Total: Approximately 30 hours
TOTAL	Approximately 50 TOTAL clock hours for Secondary School Practicum

- Indiana Campus This practicum is completed on-campus or at an off-campus site location.
- Pittsburgh East This practicum is completed at an off-campus site location.
 Pittsburgh East students may APPLY to use the Indiana Campus training facility as a site.

Clinical Mental Health Practicum Experiences

All clinical mental health counseling students are required to take two practicum classes. These classes include: COUN 657: Individual Practicum (Clinical Mental Health) and COUN 669: Group Counseling Practicum (Clinical Mental Health). The course descriptions and requirements are listed below.

COUN 657: Individual Practicum (Clinical Mental Health) Course Description

Provides a 75-hour (30 direct hours) supervised clinical mental health individual counseling practicum with children, adolescents, or adults via supervised clinical experiences to develop and utilize advanced individual counseling skills and techniques within a meaningful theoretical framework. Emphasis is on skill acquisition and the development of effective methods of facilitating the counseling process. Counseling theory and a variety of techniques will be drawn upon in the movement toward client goal attainment. Through group and individual/triadic supervision experiences, students will evaluate recorded sessions, conceptualize cases, and discuss approaches to client issues. Students must pass this practicum experience with a B or better in order to advance to field experience. Prerequisites: COUN 617, COUN 637, & COUN 720. Students enrolled in M.Ed. program are restricted from taking this course.

Overview of Requirements for COUN 657: Individual Practicum (Clinical Mental Health)	
Direct Service Minimum of 30 Hours on Site	Direct Service (Individual Counseling): 30 hours
Indirect Service Minimum of 45 Hours	Group Supervision at the University (1.5 hours weekly) Individual or Triadic Supervision at the University (1.0 hour weekly) Individual Supervision at the Site if placement is off campus (1.0 hour weekly) Other indirect contact activities (i.e. research, session preparation, note writing) Indirect Service Total: Approximately 45 hours
TOTAL	Approximately 75 TOTAL hours for Individual Practicum

- Indiana Campus This practicum is completed on-campus or at an off-campus site location.
- Pittsburgh East This practicum is completed at an off-campus site location. Pittsburgh East students may APPLY to use the Indiana Campus training facility as a site.

COUN 669: Group Counseling Practicum (Clinical Mental Health) Course Description
Provides a 25-hour (10 direct hours) supervised clinical mental health group counseling

practicum with children, adolescents, or adults to develop and utilize basic and advanced group counseling skills and techniques. Emphasis is on skill acquisition and the development of effective methods of facilitating the group process. Through group and individual/triadic supervision experiences, students will evaluate recorded sessions, conceptualize group dynamics, and discuss approaches to group facilitation. Students must pass this practicum experience with a B or better in order to advance to field experience. Prerequisites: COUN 617, COUN 639, & COUN 720. Students enrolled in M.Ed. program are restricted from taking this course.

Overview of Requirements for COUN 669: Group Counseling Practicum (Clinical Mental Health)	
Direct Service Minimum of 10 hours on Site	Direct Service (Group Counseling): 10 hours
Indirect Service Minimum of 15 hours	Group Supervision at the University (1.5 hours weekly) Individual or Triadic Supervision at the University (1.0 hour weekly) Individual Supervision at the Site if placement is off campus (1.0 hour weekly) Other indirect contact activities (i.e. research, session preparation, note writing) Indirect Service Total: Approximately 15 hours
TOTAL	Approximately 25 TOTAL hours for Group Practicum

- Indiana Campus

 This practicum is completed on-campus or at an off-campus site location.
- Pittsburgh East This practicum is completed on-campus in fall semester or at an off-campus site location in spring semester. Pittsburgh East students may APPLY to use the Indiana Campus training facility as a site in the spring semester.

Important Note: The use of the IUP VALT recording system is only designated for specific classes. All practicum students may upload previously recorded sessions to the VALT system. The live recording feature is only to be used for on-campus placements. The IUP Department of Counseling and Human Development does not allow the VALT system to be used for the live recording of sessions that are part of off-campus placements.

Practicum Paperwork Due Dates & Professional Behavior

Counselors in training must always demonstrate professionalism. This includes completing paperwork in a timely manner and submitting paperwork by specified due dates. To be eligible for the practicum experience(s), counseling students must follow all guidelines and procedures specified in the practicum manual. The chart below illustrates the process if these requirements are met or not met.

Requirement	If Met	If NOT Met
Student takes the mandatory online	Student is	Student cannot enroll in practicum or must
practicum training and quiz (pass at 100%)	eligible to enroll	disenroll from class. Can only try to reenroll
prior to semester registration for	in practicum.	after taking the training and passing the quiz at
practicum.		100%.
Student enrolled in practicum must submit	Student stays	Student must disenroll from the practicum
the required practicum paperwork by the	enrolled in the	class. Student may attempt to register for the
specified due date. See practicum planning	practicum class.	class again after a one week waiting period. If
schedule.		successful in securing a seat after the waiting
		period, the student must submit the required
		paperwork within 7 days of the re-registration.
		If paperwork is not submitted within 7 days,
		student is no longer eligible to take practicum
		and must drop the class.
Student enrolled in practicum must submit	Student stays	Student must disenroll from the practicum
required clearances by the specified due	enrolled in the	class. Student may attempt to register for the
date. See practicum planning schedule.	practicum class.	class again after a one week waiting period. If
		successful in securing a seat after the waiting
		period, student must submit required
		clearances within 7 days of the re-registration.
		If clearances are not submitted within 7 days,
		student is no longer eligible to take practicum
		and must drop the class.
If a site is not secured by the specified	Student stays	It will be assumed that the student will not be
paperwork due date in the practicum	enrolled in the	completing practicum and student must
planning schedule, the enrolled student	practicum class.	disenroll from the practicum class(es).
must submit required minimum		
paperwork and must email the practicum		
coordinator with an update every three		
weeks until a site is secured, and		
paperwork is submitted.	a	
Student adds a practicum class after the	Student stays	It will be assumed that the student will not be
due date for practicum paperwork.	enrolled in the	completing practicum and student must
Student must submit required paperwork	practicum class.	disenroll from the practicum class(es).
within two weeks of registration. Under no		
circumstances will students be permitted		
to turn in practicum paperwork after the		
start of the practicum semester.		

B. Additional Student Requirements:

- Secure a practicum site that meets departmental requirements (if site is off campus).
 IUP Department of Counseling and Human Development reserves the right to not approve a site for any reason. Once sites are secured and approved by the practicum coordinator, students are expected proceed with the commitment and not change placements.
- Complete required paperwork and **electronically submit by the specified due date** to the Practicum Coordinator (Appendices A & B for off-campus practicum or Appendix A for on-campus practicum). Students must keep copies of all practicum paperwork.
- After all student & site materials are received, reviewed, and found to meet eligibility requirements, you will receive an e-mail from the Practicum Coordinator stating you are approved for practicum. <u>Note</u>: You cannot begin your practicum experience until you receive an approval e-mail from the Practicum Coordinator.
- You must verify your required clearances and TB test on the CastleBranch system will be current for the duration of your entire practicum and will not expire anytime during the practicum. Any documents that will expire during the practicum timeframe must be renewed by the specified due date. You must also renew your liability insurance in a timely manner so it remains current for the duration of the practicum. All renewal documents must be electronically submitted on the CastleBranch clearance management system. Call CastleBranch customer service (888-723-4263) for help with uploading. Please refer to the Practicum Planning Schedule for all due dates.
- Use the IUP Required Informed Consent Form (Appendix F) and provide a signed copy to your Faculty Supervisor for each client.
- Complete any other paperwork required by the site (if applicable).
- Maintain Practicum Log (Appendix E) that provides tally of practicum hours completed.
 Note: It is your responsibility to keep a copy of your final signed practicum log.
- Complete the Summative Assignment for the Practicum.
- Attend 1 hour of weekly individual/triadic supervision with the Site Supervisor if placement is off campus.
- Attend an average of 1.5 hours of group supervision per week and 1 hour weekly individual/triadic supervision with your Faculty Supervisor.
- Complete Evaluation of Site Supervisor (Appendix D) for off-campus practicum.
- Ensure that Site & Faculty Supervisors complete the Student Evaluation (Appendix C).
 Note: It is your responsibility to keep a copy of your final signed evaluation(s).
- The site is responsible for providing clients or students for the practicum experience. In no instance will IUP counseling students recruit their own clients (outside of the agency or school) for the practicum experience. Advertisements for counseling services must be in accordance with the ACA Code of Ethics (ACA, 2014) and be approved in advance by the faculty supervisor and site supervisor. Advertisements for off-campus counseling services are not permitted to be displayed at any IUP facility.
- As an IUP student, you have many rights related to IUP's administration of Title IX
 regulations. It is essential for you to become familiar with some important resources.
 Please read the information contained in the Survivor's Handbook and the Where to
 Turn For Help handout. These documents can be accessed through the following links:

Where to Turn for Help: https://www.iup.edu/supportingstudents/where-to-turn-for-help.html Survivor's Handbook: https://www.iup.edu/haven/get-help/survivors-handbook

C. Site and Site Supervisor Requirements:

Site Requirements:

- All direct counseling hours must be face-to-face, in-person, and at the site location. One potential exception to this policy may be for home-based counseling. Home-based counseling will be permitted if the site ensures the student is accompanied by the Site Supervisor or a qualified supervisor designee (master's degree in counseling or closely related clinical discipline, two years of post-master's degree counseling experience, and is practicing in a clinician or clinical supervisor role.). The designee information must be reported to the Faculty Supervisor. The other exception to this may be if the site offers telehealth sessions. In both cases, the site will also provide the student with appropriate training, safety measures, and supervision for these duties.
- Sites **must permit video-recording or audio-recording** of counseling sessions. These recordings must be brought to class for individual/triadic and group supervision.
- Sites must assign an appropriate Site Supervisor to be a liaison between the Practicum student, the Faculty Supervisor, and the Site. The Site Supervisor must provide 1 hour per week of individual/triadic supervision. The Faculty Supervisor will contact the Site Supervisor three times during the semester to discuss the practicum student's progress.
- Sites must have a current Affiliation Agreement with IUP.
- A student's place of employment may be an appropriate Practicum placement if all requirements for Practicum can be met and accommodated by the place of employment.

Site Supervisor Qualifications:

- For school and clinical mental health practicum placements: Site Supervisor has: (1) minimum of a master's degree in counseling (or closely related clinical discipline such as clinical social work or clinical/counseling psychology); (2) active certifications and/or licenses in the geographic location where the student is placed, preferably in counseling or a related profession; (3) minimum of two recent years of post-master's counseling experience and is practicing in a school counselor, clinician, or clinical supervisor role; (4) relevant training for in-person and/or distance counseling supervision; (5) relevant training in the technology utilized for supervision; and (6) knowledge of the program's expectations, requirements, and evaluation procedures for students.
- Site supervisors must provide one hour per week of individual/triadic supervision.
- Site Supervisors must also complete the **required** online IUP Site Supervisor training prior to the start of the semester (found at https://www.iup.edu/counseling/site-supervisor-masters/index.html).

D. Accruing Practicum Hours

- In order to facilitate counselor trainee development, it is expected that practicum students will accrue their direct and indirect practicum hours over the entire duration of the semester. The practicum experience should involve staggering client/student sessions throughout the semester. Students in COUN 657- Individual Practicum (Clinical Mental Health), COUN 659- Secondary School Counseling Practicum, & COUN 667-Elementary School Counseling Practicum must include seeing clients/students for a minimum of 10 weeks of the semester. All practicum students must attend scheduled individual/triadic and group supervision during the semester.
- Students are invited to evaluate their experiences with the practicum and field experience placement process when they get to the end of the field experience.

Pre-Practicum Planning On-Campus Practicum

Step 1: Successfully Participate in Pre-Practicum Orientation Prior to First Day of Class Registration Step 2: Review Handbook and Eligibility Requirements	Students Read: 1. PowerPoint 2. Planning Schedule 3. Practicum Planning Manual Students Take: 1. D2L Quiz (must pass with 100%!) Eligibility Requirements Include: Successful completion of the prerequisite courses for the specific practicum class(es).
Step 3: Practicum Registration	Register for the practicum class(es). Students are not guaranteed seats in practicum classes. Class size is limited, and registration is on a first come first served basis. NOTE: You may only register for a practicum class after Step 1 above has
	been successfully completed. Students who register before passing the quiz at 100% could be asked to disenroll.
Step 4: Site Qualifications Submit Required Paperwork by Specified Date! (Refer to the Practicum Planning Schedule for all due dates)	 For the on-campus practicum, be prepared to do the following: Follow all guidelines for using the IUP training facilities. Receive training from faculty supervisor on how to use the recording equipment. Get IUP Required Informed Consent Forms signed & submit signed copy to faculty supervisor for each client. Complete other paperwork required by faculty supervisor. Submit to the Practicum Coordinator: Appendix A (3 pages): Practicum Student Documents If Appendix A is not submitted by the due date, you must disenroll from the practicum class(es).
Step 5: Student Qualifications Submit Required Clearances, TB Test, & Liability Insurance	You must verify your required clearances and TB test on the CastleBranch system will be current for the duration of your entire practicum and will not expire anytime during the practicum. Any documents that will expire during the practicum timeframe must be renewed by the specified due date or you must disenroll from the practicum class(es). You must also renew your liability insurance in a timely manner so it remains current for the duration of the practicum. All renewal documents must be electronically submitted on the CastleBranch clearance management system.
Step 6: Practicum Approval	After all student and site materials are received, reviewed, and found to meet all eligibility requirements, you will receive an e-mail from the Practicum Coordinator stating that you are approved for the practicum class. After receiving this approval e-mail, you may begin the practicum on the first day of the IUP semester. You cannot begin your practicum experience until you receive an approval e-mail from the Practicum Coordinator. Absence of practicum approval will result in you being required to disenroll before the first day of class.

Pre-Practicum Planning Off-Campus Site Practicum

	Off-Campus Site Practicum
Step 1: Successfully Participate in Pre-Practicum Orientation Prior to First Day of Class Registration	Students Read: 1. PowerPoint 2. Planning Schedule 3. Practicum Planning Manual Students Take: 1. D2L Quiz (must pass with 100%!)
Step 2: Review Handbook and Eligibility Requirements	Eligibility Requirements Include: Successful completion of the prerequisite courses for the specific practicum class(es).
Step 3: Practicum Registration	Register for the practicum class(es). Students are not guaranteed seats in practicum class. Class size is limited, and registration is on a first come, first served basis. NOTE: You may only register for a practicum class after Step 1 above has been
	successfully completed. Students who register before passing the quiz at 100% could be asked to disenroll.
Step 4:	Review site requirements specified in this manual.
Site Qualifications	2. Learn about potential sites that seem most appropriate in both satisfying the Practicum requirements and meeting your professional goals. Select your top choice
Submit Required Paperwork by	as a Practicum site and contact the site for an informal interview. Consult the IWIKI for sites that have established Affiliation Agreements (see p. 23 of Practicum Manual).
Specified Date! (Refer	3. Be prepared to do the following:
to the Practicum	Provide the Site Supervisor letter and your résumé to the agency or school
Planning Schedule for all	personnel.
due dates)	State why you want to explore Practicum opportunities at their site.
	Determine if the site can meet the Practicum requirements.
	 Determine if there is a mutual agreement for placement. If so, notify the site that they may need to sign an Affiliation Agreement with IUP.
	 Work with the site supervisor to complete Practicum Site Documents (Appendix B). Get IUP Required Informed Consent Form signed & submit signed copy to your faculty supervisor for each client.
	Complete other paperwork required by site.
	Submit to the Practicum Coordinator:
	 Appendix A (3 pages): Practicum Student Documents Appendix B (4 pages): Practicum Site Documents
	If Appendix A (at a minimum) is not submitted by this due date, you must disenroll from the practicum class(es).
Step 5: Student Qualifications Submit Required	You must verify your required clearances and TB test on the CastleBranch system will be current for the duration of your entire practicum and will not expire anytime during the practicum. Any documents that will expire during the practicum timeframe must be renewed by the specified due date or you must disenroll from the practicum
Clearances, TB Test, & Liability Insurance	class(es). You must also renew your liability insurance in a timely manner so it remains current for the duration of the practicum. All renewal documents must be electronically
Stop 6:	submitted on the CastleBranch clearance management system.
Step 6 : Practicum Approval	After all student and site materials are received, reviewed, and found to meet eligibility requirements, you will receive an e-mail from the Practicum Coordinator stating that you are approved for the practicum class. After receiving this approval e-mail, you may begin the practicum on the first day of the IUP semester. You cannot begin your practicum experience until you receive an approval e-mail from the Practicum Coordinator. Absence of practicum approval will result in you being required to disenroll before the first
	day of class.

Site Supervisor Letter for Off-Campus Site Elementary or Secondary School Counseling Practicum

Date
Dear:
I am currently completing my master's degree in school counseling at Indiana University of Pennsylvania (IUP). To improve my knowledge and skills, I am required to complete a(n) school practicum. These experiences are under the direct supervision of, an IUP faculty member will provide weekly group and individual or triadic supervision sessions over the course of this experience.
I would appreciate your cooperation in allowing me to work with clients/student in your setting that are age. One of the requirements for this experience is that I video-record or audio-record a minimum of 15 hours of individual counseling sessions and 5 hours of group counseling sessions in order to receive feedback on my counseling skills. It is understood that the recordings will be confidential and only reviewed for supervisory purposes. Campus supervision consists of an average of 1.5 hours per week of group supervision and 1.0 hour per week of individual or triadic supervision. The client's/student's last name and other identifying demographics will not be used on the recording or in supervision discussions. Once campus supervision is completed, the recordings will be erased.
In addition to my campus supervision, I am requesting that your school/agency provide a site supervisor. Site supervisors are asked to assign appropriate clients/students, provide an adequate setting to see clients/students, and assist with any school/agency regulations/required paperwork. In addition, site supervisors are required to provide a minimum of 1.0 hour weekly administrative supervision that may also include clinical supervision.
This course extends from to If you have any questions, please contact Dr. Lorraine J. Guth, Clinical Coordinator for Master's Degree Programs, at (724) 357-5509 or via email at coun-prac@iup.edu.
Thank you for your cooperation,
Practicum student's name Phone number

Site Supervisor Letter for Off-Campus Site Individual Counseling Practicum (Clinical Mental Health)

 Date
ear:
am currently completing my master's degree in clinical mental health counseling at addiana University of Pennsylvania (IUP). To improve my knowledge and skills, I am equired to complete an individual counseling practicum. These experiences are under the direct supervision of, an IUP faculty member will provide weekly group and individual or triadic supervision essions over the course of this experience.
would appreciate your cooperation in allowing me to work with clients/students in your etting. One of the requirements for this experience is that I video-record or audio-ecord a minimum of 30 hours of individual counseling sessions in order to receive eedback on my counseling skills. It is understood that the recordings will be confidentiand only reviewed for supervisory purposes. Campus supervision consists of an verage of 1.5 hours per week of group supervision and 1.0 hour per week of individual retriadic supervision. The client's/student's last name and other identifying emographics will not be used on the recording or in supervision discussions. Once ampus supervision is completed, the recordings will be erased.
n addition to my campus supervision, I am requesting that your agency provide a site upervisor. Site supervisors are asked to assign appropriate clients/students, provide a dequate setting to see clients/students, and assist with any agency egulations/required paperwork. In addition, site supervisors are required to provide a ninimum of 1.0 hour weekly administrative supervision that may also include clinical upervision.
his course extends from to If you have any questions, please ontact Dr. Lorraine J. Guth, Clinical Coordinator for Master's Degree Programs, at 724) 357-5509 or via email at coun-prac@iup.edu.
hank you for your cooperation,
racticum student's name Phone number

Site Supervisor Letter for Off-Campus Site Group Counseling Practicum (Clinical Mental Health)

Date	
Dear:	
Indiana University of Pennsylvania required to complete a group couns direct supervision of	weekly group and individual or triadic supervision
setting. One of the requirements for record a minimum of 10 hours of grafeedback on my counseling skills. It and only reviewed for supervisory paverage of 1.5 hours per week of grafeedback or triadic supervision. The client's/si	in allowing me to work with clients/students in your of this experience is that I video-record or audio-oup counseling sessions in order to receive is understood that the recordings will be confidential ourposes. Campus supervision consists of an oroup supervision and 1.0 hour per week of individual tudent's last name and other identifying the recording or in supervision discussions. Once the recordings will be erased.
supervisor. Site supervisors are ask adequate setting to see clients/stud regulations/required paperwork. In a	on, I am requesting that your agency provide a site ked to assign appropriate clients/students, provide ar lents, and assist with any agency addition, site supervisors are required to provide a istrative supervision that may also include clinical
This course extends from contact Dr. Lorraine J. Guth, Clinica (724) 357-5509 or via email at cour	to If you have any questions, please al Coordinator for Master's Degree Programs, at n-prac@iup.edu.
Thank you for your cooperation,	
Practicum student's name	 Phone number

Appendices

Appendix A: Practicum Student Documents Student Information

Name:		Date:	
Address:			
Phone: C:	H:	W:	
Student ID#:	E- mail:	Personal Pronouns:	
Practicum Course(s) [Desired:		
☐ COUN 667: Ele	mentary School Cou	nseling Practicum	
	condary School Cour		
	ividual Practicum (Cli	,	
☐ COUN 669: Gro	oup Counseling Pract	cum (Clinical Mental Health)	
Semester Enrolled: _			
Program:			
☐ Clinical Mental He	ealth Counseling		
☐ Pre K-12 School	Counseling		
☐ Licensure Only			
☐ Certification Only			
Campus Location:		FOR OFFICE USE ONLY	
☐ Indiana		Clearances/tests in compliance YES NC)
☐ Pittsburgh East		Liability insurance is current YES UNC)
		Liability insurance will need to be renewed during Practicum YES NO	
Advisor:		Practicum YES NC	,
		Department Contact for Clearance Signature	_

(Appendix A: Page 1)

Appendix A: Practicum Student Documents Practicum Item Checklist

Name	
The following items must be submitted to the Practicu Please submit all items together as a complete packe the items you are submitting) and include this checklis practicum paperwork.	t. Complete the form below (place a ✓ next to
Registered practicum class(es) and section(s):	
On-Campus Site - Practicum Documents:	
1. Appendix A: Student Documents (3 pages)	ges)
Off-Campus Site - Practicum Documents:	
1. Appendix A: Student Documents (3 pag	jes)
2. Appendix B: Site Documents (4 pages))
The above materials must Lorraine J. Guth, Ph.D., Practicum Coordina Department of Counseling and Phone: 724-357-5509 E-mail:	tor for Master's Degree Programs
 By the specified due date, I verify that I have ob renewal(s) for clearances and TB test so the do of my entire practicum course and will not expire. I also verify that my liability insurance is current (Date - MM/DD/YY). I agree to renew my liability insurance before the during the duration of practicum. I will submit all renewals via the CastleBranch comments. 	cuments will be current for the duration e during the practicum timeframe. and will expire on e expiration date so it remains current
Practicum Student Signature	Date
	(Appendix A: Page 2)

Appendix A: Practicum Student Documents

Student Practicum Agreement

Please **INITIAL** beside each statement indicating your agreement. I hereby attest that I have read, understand, and agree to follow the information, policies, and procedures contained in the Practicum Planning Manual. I also understand that all forms in this document cannot be altered in any way. I hereby attest that I have read and understand the American Counseling Association Ethical Standards (all students) and American School Counselor Association Ethical Standards (school counseling students) and will practice my counseling in accordance with these Standards. Any breach of these ethics or any unethical behavior on my part will result in my removal from the practicum experience, a failing grade, other disciplinary action, and/or possible removal from the program. Unprofessional behavior and/or student performance issues may also result in my removal from the practicum experience, a failing grade, other disciplinary action, and/or possible removal from the program. Documentation of this behavior will also become part of my permanent record. I attest to the fact that I have purchased and will upload on CastleBranch proof of professional student liability insurance that is in full force for the duration of my practicum experience. I have verified that the minimum limits of this policy are \$1,000,000.00 per claim and an aggregate of \$3.000.000 per occurrence. I attest that I have obtained and submitted any needed renewal(s) for clearances and TB test on CastleBranch so the documents will be current for the duration of my entire practicum course and will not expire during the practicum timeframe. I understand that I will not be approved for practicum if I fail to comply with this Departmental policy. I attest that I have read the information contained in Sexual Discrimination/Sexual Misconduct Reporting and Resources as well as the Where to Turn For Help documents that can be accessed through the following link: https://www.iup.edu/supportingstudents/where-to-turn-for-help.html I agree to adhere to the administrative policies, rules, standards, and practices of the practicum site. I understand that my responsibilities include keeping my Faculty Supervisor informed regarding my practicum. I understand that I will not be issued a passing grade in the practicum unless I demonstrate the specified minimal level of counseling skill, knowledge, and competence as well as complete all course requirements and required practicum experience hours. I agree that if I am still finalizing an off-campus site and cannot submit Appendix B by the due date. I will provide justification on Appendix A that demonstrates that I am working to secure a site. I understand that I am responsible for updating the Practicum Coordinator every three weeks via email regarding the status of the remaining paperwork submission. I understand that if I do not provide the update, it will be assumed that I will not be completing practicum and that I will disenroll from the practicum class(es). Practicum Student Signature Date (Appendix A: Page 3)

Appendix B: Practicum Site DocumentsOff-Campus Practicum Site Information

THE INFORMATION CONTAINED IN THIS APPENDIX DOES NOT SUPERSEDE THE OFFICIAL AFILIATION AGREEMENT BETWEEN IUP AND THE SITE.

Please type the information below as soon as an off-campus practicum site is identified. Turn the completed form in by the specified due date.

Site Name:
Site Address:
School District (If applicable):
Site Telephone No.:
Site Supervisor's Name: Title:
Site Supervisor's E-mail:
Setting: Elementary Middle/Jr. High School Agency Other:
Practicum Student Name:
Address:
Telephone: (cell) (home) Email:
Is this site your place of employment? Yes No (If yes, additional signature needed on page 19)
TO BE COMPLETED BY FACULTY SUPERVISOR
Date of site orientation contact Notes
Date of mid-semester contact Notes
Date of end of semester contact Notes

Appendix B: Practicum Site Documents

This checklist must be completed by the Site Supervisor. Please INITIAL each item below indicating agreement and provide verification signature at the bottom of the page

1.	Site Supervisor possesses a minimum of a master's degree in counseling or a closely related clinical discipline (e.g. clinical social work or counseling/clinical psychology). Graduate Degree(s) Earned Discipline(s)					
2.	Site Supervisor has a minimum of two years of recent post-master's counseling experience, is practicing in a school counselor, clinician, or clinical supervisor role, and has necessary active certifications and/or licenses in the geographic location where the student is placed. Current certifications and/or licenses					
3.	Site Supervisor agrees to provide a minimum of one hour of individual and/or triadic supervision per week and complete required evaluations of the student.					
4.	Site Supervisor verifies that all direct counseling hours will be face-to-face, in-person and at the site location. One potential exception to this policy may be for home-based counseling. Home-based counseling will be permitted if the site ensures the student is accompanied by the Site Supervisor or a qualified supervisor designee (master's degree in counseling or closely related clinical discipline, two years of post-master's degree counseling experience, and is practicing in a clinician or clinical supervisor role.). The designee information must be reported to the Faculty Supervisor. The other exception to this may be if the site offers telehealth sessions due to the pandemic. In both of these cases, the site will also provide the student with appropriate training, safety measures, and supervision for these duties.					
5.	Site Supervisor agrees to follow all requirements specified in the practicum planning manual. This includes ensuring that the practicum student immediately reports any critical incidents that occur at the site to the Faculty Supervisor.					
6.	Site Supervisor has relevant training for in-person and/or distance counseling supervision and relevant training in the technology utilized for supervision including the required IUP site supervisor training					
7.	Site will allow the practicum student to audio or video record all counseling sessions and complete the required IUP informed consent form with all clients/students.					
8.	Site agrees to provide the counseling experiences below that are relevant to the student's specific practicum placement: Elementary School Counseling Practicum: A minimum of 20 direct client service hours with elementary age students/clients (ages 5-12). Within the required direct client service, a minimum of 15 hours of individual counseling and 5 hours of group counseling.					
	Secondary School Counseling Practicum: A minimum of 20 direct client service hours with secondary age students/clients (ages 13-21). Within the required direct client service, a minimum of 15 hours of individual counseling and 5 hours of group counseling.					
	Individual Practicum (Clinical Mental Health): A minimum of 30 direct individual counseling hours with clients.					
	Group Counseling Practicum (Clinical Mental Health): A minimum of 10 direct group counseling hours are required.					
9.	If the practicum site is the student's place of employment, then the student's administrator will also sign below indicating approval of the practicum experience.					
	Site Supervisor Signature Date					
	Agency/School Administrator Signature (if site is location of employment) Date					

Appendix B: Practicum Site Documents

Site Supervisor Qualifications Form To be completed by the Site Supervisor

In preparation of my supervision of this practicum student, I have read, understand, and agree to follow the ACA Code of Ethics, including but not limited to Section F: Supervision, Training, & Teaching (www.counseling.org). I also agree to complete the required online IUP Site Supervisor training prior to the start of the semester (found at https://www.iup.edu/counseling/site-supervisor). In addition, if I am a school supervisor, I agree to follow the ASCA Code of Ethics (www.schoolcounselor.org), the Pennsylvania Code of Professional Practice and Conduct for Educators (http://www.pacode.com/secure/data/022/chapter235/chap235toc.html) OR If I am a clinical mental health supervisor, I agree to follow Chapter 49 of the Pennsylvania Code: State Board of Social Workers, Marriage and Family Therapists and Professional Counselors and Professional Counselors-Licensure of Professional Counselors (http://www.pacode.com/secure/data/049/chapter49/chap49toc.html).

(http://www.pacode.com/secure/data/049/chapter	<u>ap49toc.html</u>).	
		Yes	□ No
Have you ever had ethical violations or disciplinary actions as a counselor during the past five years? If yes, please explain:	on taken aga	inst you	in your role
I verify that all information reported on this document is knowledge. If any information is found to be untrue, the and Human Development has the right to remove a stu- could also jeopardize future practicum experiences.	e IUP Departi	ment of	Counseling
Site Supervisor Signature	Date	(Apper	ıdix B: Page 3)

Appendix B: Practicum Site Documents

Affiliation Agreement Form

Department of Counseling and Human Development

This form is to be completed and submitted for all potential practicum sites. Please see procedure on next page. Student Name: **Program (check one):** ☐ MA (Clinical Mental Health) ☐ M. Ed (School) School District/Agency Site: I checked the Master List of Fully Executed Agreements and there is a valid affiliation agreement for ☐ YES ☐ NO the site listed above If YES, list the agreement expiration date If no current affiliation agreement exists or the agreement will expire before the end of the practicum experience, IUP will contact the site to request a new Affiliation Agreement. Please provide additional site information below: Site Contact Name: (i.e. Superintendent, Agency Director, or other person who has signature authority for the site; this is usually NOT the site supervisor) Site Contact Title: Site Contact E-Mail: Site Address: **Site Phone Number:** FOR OFFICE USE ONLY ☐ YES ☐ NO AA current on wiki? If **YES**, AA is dated If NO, AA request submitted on AA approved on _____ Practicum Coordinator Signature

Procedure for Requesting & Obtaining Affiliation Agreements

- 1. Students will identify a practicum site that meets the Department of Counseling and Human Development requirements.
 - Students access Field Experience IWIKI at https://iwiki.iup.edu/spacedirectory/view.action (type or copy this link in web browser)
 - Note: To access this page you must login with your IUP Username and Password
 - Click on Internship Agreements Field Experiences
 - Click on Documents
 - Then click on Excel Spreadsheet with Fully Executed Agreements
 - Click on the Excel spreadsheet to open
 - Download the file by clicking on the "Download" arrow in the upper right-hand corner
 - In the Excel file, scroll down until you get to the ED agreements
 - See if your identified site has an Affiliation Agreement (AA) and is categorized in either COUN or EPP. If yes, also note the AA expiration date on the list. Other categories such as EDSP & EDEX do not apply to Counseling Practicum Experience sites
- 2. Complete Affiliation Agreement Form (Appendix B: Page 4)
 - A. If there is a current AA that will NOT expire before the end of the field experience, complete the first part of the Affiliation Agreement Form
 - B. If there is no AA <u>or</u> the current AA will expire before the end of the field experience, complete **both** parts of the Affiliation Agreement Form

Students should identify the person at the school district or agency that has the authority to sign the AA. For schools this is typically the **District Superintendent**. For agencies this is typically the **Agency Director**. **This is usually not your site supervisor**. Students should obtain the needed contact information for this person and site.

<u>Please note</u>: AA are valid for five years and are designed to cover an entire school district or agency (rather than a single location).

- 3. IUP Process for Obtaining the Affiliation Agreement
 - If it is determined that an AA is needed, the Department of Counseling and Human Development practicum/field coordinator will work with key personnel at IUP to send an AA to the site.
 - After the site returns a signed agreement, the AA will be processed at IUP. The fully executed
 agreement will then be mailed to the contact person at the site.

Appendix C: Supervisor Evaluation of Practicum Student

Practicum S	tudent:	
Supervisor C	Completing Evaluation:	
The areas a		evaluation for the practicum student's performance. en from the overall semester. Please rate the practicum
Rating		
	a. Basic Counseling Skills	
Comments:		
Commonto.		
	b. Advanced Counseling Skills	
Comments:		
Comments.		
	c. Attention to Content	
Comments:		
Oommonts.		
	d. Attention to Process	
Comments:		
Comments.		
	e. Professionalism and Ethical Behavior	
Comments:		
Oommonts.		
Other evelu	ative feedback:	
Other evalu	ative leedback.	
	Supervisor Signature	Date
	I have had the opportunity to review this evaluation	uation.
	ioum Student Cianatura	Data
Pract	icum Student Signature	Date

Appendix D: Student's Evaluation of Site Supervisor Off-Campus Practicum Experience

This evaluation is to be completed at the end of the semester and submitted to your Faculty Supervisor. It is **optional** to share a copy of this evaluation with the Site Supervisor.

	Name of Site Supervisor:				_			
Period Covered:to						_		
	Directions: Check the number that best represents your evaluation of the Site Supervisor.							
		Po	or	Satisf	actory	Excep	otional	N/A
		1	2	3	4	5	6	0
1.	Gives time and energy in discussing cases.							
2.	Recognizes and encourages further development of my strengths and capabilities.							
3.	Provides useful feedback.							
4.	Provides the freedom to develop flexible and effective counseling styles.							
5.	Is spontaneous and flexible in supervisory sessions.							
6.	Helps me to define and achieve specific goals for the client and myself.							
7.	Encourages and listens to my ideas and suggestions for developing my counseling skills.							
8.	Helps me define and maintain ethical and professional behavior.							
9.	Maintains confidentiality in material discussed in supervisory sessions.							
10.	Deals with both content and affect when supervising.							
11.	Offers resource information when needed.							
12.	Explains his/her criteria for evaluation clearly and applies it fairly when evaluating my counseling performance.							
	Additional Comments and/or Suggestions:							
	Practicum Student Signature	Date		<u>-</u>				

Appendix E: Sample Practicum Log

*This is a sample. Practicum students should use the log provided on the Practicum D2L or Department Website

Practicum Log of Hours and Activities						
Name:		Semester:		Site:		
	Direct Individual Hours	Direct Group Hours	Individual or Triadic Supervis <mark>io</mark> n	Group Supervision Hours	Indirect Contact Hours	
Week 1: Dates						
Week 2: Dates						
Week 3: Dates						
Week 4: Dates						
Week 5: Dates						
Week 6: Dates				יגער		
Week 7: Dates						
Week 8: Dates			,			
Week 9: Dates					30	
Week 10: Dates				7		
Week 11: Dates						
Week 12: Dates				5		
Week 13: Dates						
Week 14: Dates						
Week 15: Dates						
Totalo	0	0	0	0	0	
Totals		0	U	U	U	
Semester Totals	Direct	0				
	Indirect	0				
	Total Hours	0				
Student Signature: _				Date:		
Faculty Supervisor S	ignature:		-	Date:		
Site Supervisor Signa	ature:	Date:				

Appendix F: Required Practicum Informed Consent Form

Indiana University of Pennsylvania – Department of Counseling and Human Development

Client/Student Name:	Grade:	Date of Birth:
Caregiver Name (if applicable):		
Address:		
Phone (primary): Ph	one (secondary):	
The Department of Counseling and Huma is a graduate-student only department that mental health counselors. In our training where they develop counseling skills. This individual and/or group counseling skills written consent for client/student participates.	at trains students to l program, students ta s practicum is an op _l under supervision. Tl	be school counselors or clinical ke a series of clinical courses portunity for students to practice ne purpose of this form is to seek
I,, grant r sessions with practicum students recorde is solely for training purposes of graduate be restricted to the IUP faculty/site superclass. I understand that my/my child's ide confidential. Upon review of these record recordings will be erased no later than two	ed. I realize the purpo e counseling students visors and graduate entity and all recorded ings for supervision a	ese of such taping and observation and viewing these recordings will counseling students in the same and grading purposes, the
I am aware that there are several limits to of harming self or someone else, the courinjuries, alert proper authorities, and to wharm. Second, the counselor would need aware of as required by Pennsylvania stachild, the counselor may be ordered to te counselor to release information to a specounseling, it is understood that confident be guaranteed. In the event that confident recordings may be released to the proper	nselor would take stearn any person(s) that to report instances oute law. Third, if there stify in court. Fourth, cified person/agency tiality of group members authorities upon recommendation.	eps necessary to prevent such at I/my child stated an intention to of child abuse he/she is made is court litigation involving me/my I can give permission for the . Fifth, if participating in group pers will be promoted but cannot in, please be aware that session quest.
I have read the above and understand the recording to take place. If you have any q	juestions, you can co	
Signature of Client/Student:		Date:
Signature of Parent/Guardian:(if client/student is under age 14)		Date:
Signature of Counselor Trainee:		Date:
Signature of Faculty Supervisor:		Date:

Policies and Procedures Regarding Professional Liability Insurance and Clearances Department of Counseling and Human Development

Revised August 26, 2024

CastleBranch Clearance Management System

All counseling students must obtain the required clearances and liability insurance as specified in this policy. All documents must then be uploaded to the CastleBranch system. For detailed instructions, see the initial or renewal flyers attached to the email that gets sent out from the Department.

New Student Clearance Requirements – Initial CastleBranch Package (\$60)

After admission and between July 1 – August 15*, all students must obtain all required clearances and upload the documents to the CastleBranch system. Note that the documents must be dated within this timeframe and must not be obtained prior to July 1.

Initial package codes:

IZ31 - School Counseling Master's Program

IZ32 - Clinical Mental Health Counseling Master's Program

IZ33 - Counselor Education and Supervision Doctoral Program

Continuing Student Clearance Requirements – Renewal CastleBranch Package (\$38)

Between July 1 – August 15*, all continuing students must renew all required clearances and upload the documents to the CastleBranch system. Note that the documents must be dated within this timeframe and must not be obtained prior to July 1.

Renewal package codes:

IZ31re - School Counseling Master's Program

IZ32re - Clinical Mental Health Counseling Master's Program

IZ33re - Counselor Education and Supervision Doctoral Program

Professional Liability Insurance and Clearances Required by Program

Clinical Mental Health Counseling/Counselor Education and Supervision/Licensure Only:

Professional Liability Insurance (minimum \$1 million per claim/\$3 million per occurrence coverage)

Federal Fingerprinting Clearance (DHS)

Protection of Minors Training

Act 34: Pennsylvania Access to Criminal History (PATCH) Clearance

Act 151: Child Abuse Clearance

School Counseling/Certification Only:

Professional Liability Insurance (minimum \$1 million per claim/\$3 million per occurrence coverage)

Act 24: Arrest/Conviction Report and Certification Form

Act 34: Pennsylvania Access to Criminal History (PATCH) Clearance

Act 151: Child Abuse Clearance

Act 114: Federal Fingerprinting Clearance (PDE)

Act 126: Child Abuse Recognition and Reporting Act (Protection of Minors)

TB test (school districts may require shorter time periods at practicum or field placement)

Please Note: All items above must be updated annually between July 1 and August 15 except for the federal fingerprinting which is good for 5 years.

Policies and Procedures for Obtaining Liability Insurance and Clearances

Obtaining Liability Insurance

All students must obtain professional liability insurance that covers them as a student and submit the proof of the insurance policy. Liability insurance may be purchased through any appropriate insurance carrier. Minimum liability insurance limits of 1 million: 3 million are required by the university. Two options often used by counseling students include:

1. HPSO Professional Liability Insurance

1-800-982-9491

http://www.hpso.com

Approximately \$37.00 per year for students

2. You may also join the American Counseling Association at www.counseling.org. Student members receive professional liability insurance through HPSO as part of their membership.

Note: Only upload the proof of insurance declaration page(s) that shows the dates and limits of coverage.

Obtaining Clearances

- 1. PA Criminal Record Check This is included in the CastleBranch fee and they will obtain.
- 2. PA Child Abuse History Clearance May be done online at https://www.compass.state.pa.us/CWIS. This clearance is free for students.
- 3. Federal Criminal History Record Your application can be made online at www.identogo.com.

MorphoTrust Service Code:

1KG6RT (School/Certification Only Students)

1KG6ZJ (CMHC/CES/Licensure Only Students)

- a. Click on Get Fingerprinted
- b. Select State
- c. Click Digital Fingerprinting
- d. Click on FBI History Check
- e. Schedule an appointment
- f. Complete Information
- 4. Protection of Minors Training and Act 126 complete training via www.reportabusepa.pitt.edu and submit certificate of completion.
- 5. *Arrest/Conviction Form and Certification This is required under Act 24 of 2011. This form is available on the Pennsylvania Department of Education website. http://www.education.pa.gov/documents/teachers-administrators/background%20Checks/arrest%20or%20conviction%20form.pdf
- 6. *TB test for students in the school counseling program, it is a requirement of the Pennsylvania Department of Education to have proof of a negative tuberculosis test prior to any placement in a school district. There are two options for getting this testing:
 - a. You may go to any general practitioner of your choice, either electing to self-pay or utilize your private health insurance benefits.
 - b. If you are unable to pay for the testing, testing is available at no charge from the Allegheny County Health Department.

*School counseling students only or if required by the site

All clearances and insurance documents must be uploaded in CastleBranch by August 15 of each year.

Policies and Procedures for Renewing Liability Insurance and Clearances

Students are responsible for keeping liability insurance and all clearances updated for the duration of the degree program. Renewals also need to be dated between July 1 to August 15. Students are also responsible for uploading all updated documents into CastleBranch before they expire. Failure to provide updated liability insurance and clearances would prevent a student from enrolling or continuing in classes.

Continuing students must purchase the renewal package. CastleBranch will obtain the Pennsylvania Access to Criminal History (PATCH) history clearance. Students then must obtain a new child abuse clearance and upload it to the item in the

renewal package. Students then must renew all other needed clearances and upload to replace the outdated clearances. If the item(s) is not available to upload, students must follow the renewal instructions on the second page on how to submit an inquiry to "Request to populate renewal requirement early."

Students engaging in practicum and field experiences must follow the clearance deadlines that are communicated by the clinical coordinator. As part of the approval process, students entering these clinical experiences may need to renew clearances early. For students enrolled in either practicum or field experience classes, all clearances MUST be valid and **not** expire during the semester. Non-compliance with this departmental policy may result in disenrollment from the clinical class(es), referral to the student development committee, or other actions.

Important Notes:

- 1. Doctoral students who are ONLY completing dissertation (no courses) are not required to update clearances.
- 2. For students who are employed by IUP, it is recommended that they get fingerprinted using the campus procedure since they qualify for a prepayment code. Student workers may also choose to get the fingerprint clearance at any Identogo location and can work with IUP Office of Human Resources for potential reimbursement.
- 3. CastleBranch only interfaces with the windows operating system from a laptop or desk top computer. If this is an issue, please use the student computers on campus.
- 4. Use Google Chrome or Firefox browsers only.

Clearance Findings

If a student has a finding on any clearance(s), the student should contact the Clinical Support Services Contact in the Dean's Office in the College of Education and Communications. Prior to any practicum or field experience, this IUP representative is required to contact potential sites to disclose and discuss any findings.

Clinical Support Services

College of Education and Communications Stouffer Hall, Room 104 1175 Maple Street Indiana, PA 15705-1058 Phone: 724-357-2485

Practicum Policies at Indiana Training Facility (In Person Sessions)

IUP Department of Counseling and Human Development

Important Note: This is a training facility. In the event of a crisis or emergency, please follow the policy below.

<u>Crisis/Emergency Policy – Indiana Training Facility Location</u>

In Person Sessions: If a practicum student is in session with a client who is in a significant crisis during the session, the student should immediately:

- Emphasize the need to work together to get additional help. This may mean taking the client with you while
 you seek assistance from your faculty supervisor. IN NO CASE SHOULD YOU LEAVE YOUR CLIENT OR
 GROUP UNATTENDED.
- If your faculty supervisor is not available, seek any other counseling faculty member even if he/she/they are in class and obtain his/her/their assistance.
- If you are unable to locate any faculty members, you should contact the Open Door Counseling and Crisis Center 877-333-2470 or University Police 724-357-2141.
- In addition to the above, your faculty supervisor should be contacted by telephone immediately to be informed of the incident.
- In the event of any unusual non-threatening client issues, your faculty supervisor should be informed ASAP before the next session.

Overview

Several of the practicum classes (COUN 657- Individual Practicum (Clinical Mental Health), COUN 669 – Group Counseling Practicum (Clinical Mental Health), and COUN 659- Secondary School Counseling Practicum) may have an on-campus option for practicum students to meet with clients at the Indiana Training Facility location. Below are the policies for on-campus option at Indiana.

A. Client Volunteers

Practicum courses provide a supervised experience where students further develop individual or group counseling skills learned in previous courses. The way to develop these skills is to have sessions with clients. Graduate and undergraduate students will be secured as volunteers for individual or group counseling sessions. There is a client recruitment, screening, and assignment process that has been established and will be discussed in the practicum class. For some COUN 669 and COUN 659 sections, clients will be students enrolled in the COUN 639 class. It is important that all clients ARE screened for eligibility prior to starting the counseling sessions. The screening procedures for clients are included in this practicum manual. In addition, a sample letter explaining volunteer requirements is also included in this manual. After screening procedures are completed, all clients must sign the Required Practicum Informed Consent Form (Appendix F).

B. Counseling Session Guidelines

<u>Session Recording</u> - The IUP Department of Counseling and Human Development has a state-of-the-art Digital Counselor Training Facility (DCTF) that is designed to enhance clinical training and supervision. Practicum students who have in person counseling sessions in an on-campus practicum must record the counseling sessions using the VALT recording system. The VALT system also allows users to create markers to identify key skills/events such as the type of response and intervention. Practicum students are responsible for becoming thoroughly familiar with the equipment and the VALT system prior to recording counseling sessions (see VALT Student User Guide at the end of this manual).

<u>Counseling Room Scheduling for In Person Sessions</u> – There are 5 counseling clinical rooms (Stouffer 207, 208, 215, 216, 217) that are used by practicum students. Before counseling students conduct sessions with clients, they will need to reserve a counseling room using 25Live, an online event scheduling software (see 25Live instructions at the end of this manual).

Scheduling is not allowed more than TWO WEEKS in advance. Practicum students should request a removal for any of their reserved time slots for sessions that have been cancelled. Room availability is on a first come first served basis. Practicum students are not guaranteed rooms on specific days/times and may need to come to campus on multiple days.

The hours for scheduling sessions are as follows:

Monday - Thursday: 8:00 a.m. - 10:00 p.m.; Friday: 8:00 a.m. - 4:30 p.m.

No clients should be scheduled past: 9:00 p.m. Monday through Thursday (session completed by 9:50 p.m.), and past 3:00 p.m. on Friday (session completed by 4:30 p.m.). Students must schedule clients on the hour. Students should BE PUNCTUAL regarding scheduled times. If a student is more than 15 minutes late, the room will be considered "free." Students must leave the room immediately at the end of their session. Please do not run over the scheduled time. If a student runs over his/her scheduled time, the person waiting may knock on the door to indicate that he/she needs to start a scheduled session and the student must vacate the room immediately.

C. "No Show" Guidelines

Students should report every client "no show" to the course instructor. (A "no show" is when the client is scheduled and does not appear and has not contacted you prior to the meeting indicating his/her inability to attend.)

Students should attempt to re-contact clients who do not show via telephone but should be reasonable in those attempts (i.e., do not call three times daily for 3 days!). If a student is unable to reach clients and they do not return calls within a 3-4 day period, students should contact their instructor.

In all contacts with clients, students should follow confidentiality guidelines. For example, only leave messages if the volunteer information form indicates you can do so. Also, always be professional and keep in mind that the need for sessions, recordings, etc. does not supersede respect and consideration for their time, willingness (or lack thereof), etc.

D. Client Paperwork

Students must complete paperwork that documents the client sessions. Course instructors will provide instructions on the paperwork/documentation students are required to complete for each client.

File Storage – Practicum students must assure confidentiality with all client files and digital video recordings when in their possession. Client records can be stored in the lockable file cabinet located in the Digital Counselor Training Facility or in a digitally secure location.

E. Other Requirements

All policies in the IUP Practicum Manual must be followed.

Overseeing of clients and client welfare is the responsibility of the practicum course instructor. If issues of client welfare arise, students should immediately consult with their course instructor. (Depending on the circumstances, the course instructor may need to consult with other IUP department colleagues, the IUP doctoral mentor, or Department Chairperson.)

As the Counseling Department is operating a "training facility" for students to practice under supervision, and not a clinic, the client files and session recordings are destroyed at the end of the semester.

Practicum Policies at Pittsburgh East Training Facility (In-Person Sessions) IUP Department of Counseling and Human Development

Important Note: This is a training facility. In the event of a crisis or emergency, please follow the policy below.

<u>Crisis/Emergency Policy - Pittsburgh East Training Facility Location</u>

In Person Sessions: If a student is in session with a client who is in a significant crisis during the session, the student should immediately:

- Emphasize the need to work together to get additional help. This may mean taking the client with you while
 you seek assistance from your supervisor. IN NO CASE SHOULD YOU LEAVE YOUR CLIENT OR
 GROUP UNATTENDED.
- If your faculty supervisor is not available, seek any other counseling faculty member even if he/she/they are in class and obtain his/her/their assistance.
- If you are unable to locate any faculty members, you should contact 911 for the Wilkins Township Police, re-solve Crisis Services for Allegheny County (1-888-796-8226), or Dynasty Security which is the on-site security service at Penn Center (412-829-0881).
- In addition to the above, your instructor should be contacted by telephone immediately to be informed of the incident.
- In the event of any unusual non-threatening client issues, your faculty supervisor should be informed ASAP before the next session.

Overview

Some sections of COUN 669 - Group Counseling Practicum (Clinical Mental Health) are designated as oncampus where practicum students meet with group clients at the Pittsburgh East Training Facility location. Below are the policies for on-campus option at Pittsburgh East.

A. Client Volunteers

For some COUN 669 sections, clients will be students enrolled in the COUN 639 class. It is important that all clients ARE screened for eligibility prior to starting the counseling sessions. The screening procedures for group clients should be discussed with the faculty supervisor. After screening procedures are completed, all clients must sign the **Required Practicum Informed Consent Form** (Appendix F).

B. Counseling Session Guidelines

Session Recording - The IUP Department of Counseling and Human Development has a state-of-the-art Digital Counselor Training Facility (DCTF) that is designed to enhance clinical training and supervision. Practicum students who have in person counseling sessions in an on-campus practicum must record the counseling sessions using the VALT recording system. The VALT system also allows users to create markers to identify key skills/events such as the type of response and intervention. Practicum students are responsible for becoming thoroughly familiar with the equipment and the VALT system prior to recording counseling sessions (see VALT Student User Guide at the end of this manual).

<u>Counseling Room Scheduling for In Person Sessions</u> - There are 3 counseling clinical rooms (MONRV 902, MONRV 908, and MONRV 910) that are used by practicum students. Before practicum students conduct sessions with clients, they need to reserve a counseling room using 25Live, an online event scheduling software (see 25Live instructions at the end of this manual).

Scheduling is not allowed more than TWO WEEKS in advance. Practicum students should request a removal any of their reserved time slots for sessions that have been cancelled. Room availability is on a first come first served basis. Students are not guaranteed rooms on specific days/times and may need to come to campus on multiple days.

The hours for scheduling sessions are as follows:

Monday - Thursday: 8:00 a.m. - 10:00 p.m.; Friday: 8:00 a.m. - 4:00 p.m.

No clients should be scheduled past: 9:00 p.m. Monday through Thursday (session completed by 9:50 p.m.), and past 3:00 p.m. on Friday (session completed by 3:50 p.m.). Students must schedule clients on the hour. Students should BE PUNCTUAL regarding scheduled times. If a student is more than 15 minutes late, the room will be considered "free." Students must leave the room immediately at the end of their session. Please do not run over the scheduled time. If a student runs over his/her scheduled time, the person waiting may knock on the door to indicate that he/she needs to start a scheduled session and the student must vacate the room immediately.

C. "No Show" Guidelines

Students should report every client "no show" to the course instructor. (A "no show" is when the client is scheduled and does not appear and has not contacted you prior to the meeting indicating their inability to attend.)

Students should attempt to re-contact clients who do not show via telephone but should be reasonable in those attempts (i.e., do not call three times daily for 3 days!). If a student is unable to reach clients and they do not return calls/texts within a 3-4 day period, students should contact their instructor.

In all contacts with clients, students should follow confidentiality guidelines. For example, only leave messages if the client indicates you can do so. Also, always be professional and keep in mind that the need for sessions, recordings, etc. does not supersede respect and consideration for their time, willingness (or lack thereof), etc.

D. Client Paperwork

Students must complete paperwork that documents the client sessions. Course instructors will provide instructions on the paperwork students are required to complete for each client.

File Storage – Practicum students must assure confidentiality with all client files and digital video recordings when in their possession. Client folders can be stored in the lockable file cabinet located in the IUP Pittsburgh East reception area or in a digitally secure location.

E. Other Requirements

All policies in the IUP Practicum Manual must be followed.

Overseeing of clients and client welfare is the responsibility of the practicum course instructor. If issues of client welfare arise, students should immediately consult with their course instructor. (Depending on the circumstances, the course instructor may need to consult with other IUP department colleagues, the IUP doctoral mentor, or Department Chairperson.)

As the Counseling Department is operating a "training facility" for students to practice under supervision, and not a clinic, the client files and session recordings are destroyed at the end of the semester.

Practicum Policies for Training Facility (Telehealth Sessions)

IUP Department of Counseling and Human Development

Important Note: This is a training facility. In the event of a crisis or emergency, please follow the policy below.

<u>Crisis/Emergency Policy – Telehealth Sessions</u>

Telehealth Sessions During the Pandemic: At the start of each session, the practicum student should obtain the physical address where the client is located during the telehealth session. If a practicum student is in a telehealth session with a client who is in a significant crisis during the session, the student should immediately:

- Emphasize the need to work together to get additional help. This may mean calling the faculty supervisor
 on the phone while keeping the telehealth session in progress. KEEP YOUR CLIENT OR GROUP
 CONNECTED IN THE TELEHEALTH SESSION WHILE YOU ARE SEEKING ADDITIONAL HELP.
- If your faculty supervisor is not available, seek any other counseling faculty member if you have his/her/their contact information.
- If you are unable to locate any faculty members or it is an emergency that needs immediate attention, you should contact the appropriate authorities. This may include 911, the Open Door Counseling and Crisis Center 877-333-2470, or University Police 724-357-2141.
- In addition to the above, your faculty supervisor should be contacted by telephone immediately to be informed of the incident.
- In the event of any unusual non-threatening client issues, your faculty supervisor should be informed ASAP before the next session.

Overview

Several of the practicum classes (COUN 657: Individual Practicum, COUN 669: Group Counseling Practicum, and COUN 659: Secondary School Counseling Practicum) may have an option for practicum students to conduct telehealth sessions with recruited volunteer clients offered through the Training Facility. Below are the policies for telehealth sessions.

A. Client Volunteers

Practicum courses provide a supervised experience where students further develop individual or group counseling skills learned in previous courses. The way to develop these skills is to have sessions with clients. Graduate and undergraduate students will be secured as volunteers for individual or group counseling sessions. There is a client recruitment, screening, and assignment process that has been established and will be discussed in the practicum class. For some COUN 669 and COUN 659 sections, clients will be students enrolled in the COUN 639 class. It is important that all clients ARE screened for eligibility prior to starting the counseling sessions. The screening procedures for clients are included in this practicum manual. In addition, a sample letter explaining volunteer requirements is also included in this manual. After screening procedures are completed, all clients must sign the **Required Practicum Informed Consent Form** (Appendix F) and **Required Informed Consent for Telehealth Sessions** (p. 39 of Practicum Manual).

B. Counseling Session Guidelines

<u>Session Recording</u> – All telehealth sessions must be video recording using Zoom (MP4 format). Set up your IUP zoom account through the following link: https://www.iup.edu/itsupportcenter/get-support/academic-services/zoom/download-and-access-the-zoom-desktop-client.html. If you are using a PC for zoom recordings, you may create a local recording that saves directly to your computer (preferred) or you may create a recording that will be stored in the cloud. If you are on an iOS or Android device, there is no local storage option, and you must record to the cloud. For more information on how to record on zoom, please access https://learn-zoom.us/show-me

Zoom recordings may be uploaded to the VALT system for analysis (see VALT Student User Guide at the end of this manual).

Counseling Session Scheduling and Tips for Telehealth Sessions – When conducting telehealth sessions, professionalism is expected. Think of telehealth sessions in the same way you would think of an in-person session. Be sure to join up to 5 minutes early, practice using the technology prior to your first session, select a quiet space with little to no distractions, try to avoid talking over volunteer clients, silence personal devices such as cell phones, and dress appropriately. It is recommended that you also adjust your camera to be around eye level and be mindful of the background. Remember, clients are not just seeing you, they are seeing the space you are in, so remove unnecessary distractions. Additionally, it is recommended to have good lighting on your face and avoid backlighting so the volunteer client can see you well.

The hours for scheduling telehealth sessions are as follows:

Monday - Thursday: 8:00 a.m. - 10:00 p.m.; Friday: 8:00 a.m. - 4:30 p.m.

No clients should be scheduled past: 9:00 p.m. Monday through Thursday (session completed by 9:50 p.m.), and past 3:00 p.m. on Friday (session completed by 4:30 p.m.).

C. "No Show" Guidelines

Students should report every client "no show" to the course instructor. (A "no show" is when the client is scheduled and does not appear and has not contacted you prior to the meeting indicating his/her inability to attend.)

Students should attempt to re-contact clients who do not show via telephone but should be reasonable in those attempts (i.e., do not call three times daily for 3 days!). If a student is unable to reach clients and they do not return calls/texts within a 3-4 day period, students should contact their instructor.

In all contacts with clients, students should follow confidentiality guidelines. For example, only leave messages if the volunteer information form indicates you can do so. Also, always be professional and keep in mind that the need for sessions, recordings, etc. does not supersede respect and consideration for their time, willingness (or lack thereof), etc.

D. Client Paperwork

Students must complete paperwork that documents the client sessions. Course instructors will provide instructions on the paperwork/documentation students are required to complete for each client.

File Storage – Student-counselors must assure confidentiality with all client files and digital video recordings when in their possession. Client records must be stored in a secure location.

E. Other Requirements

All policies in the IUP Practicum Manual must be followed.

Overseeing of clients and client welfare is the responsibility of the practicum course instructor. If issues of client welfare arise, students should immediately consult with their course instructor. (Depending on the circumstances, the course instructor may need to consult with other IUP department colleagues, the IUP doctoral mentor, or Department Chairperson.)

As the Counseling Department is operating a "training facility" for students to practice under supervision, and not a clinic, the client files and session recordings are destroyed at the end of the semester.

Screening Procedures for On-Campus Practicum Individual Counseling Sessions

Students in individual practicum will be provided with information sheets that have the contact information for potential clients. The next step is to <u>very quickly</u> set up an appointment to determine if they are willing and eligible to participate as clients. This initial process is referred to as client screening. The screening procedures for individual counseling sessions are as follows:

Screening for willingness based on informed consent:

Prospective clients need to understand specific information in order to have their agreement meet the criteria of informed consent. The process of obtaining and documenting informed consent is as follows:

- ✓ At the beginning of the screening session, make sure that the client understands <u>all</u> of the information contained in the **Required Screening Informed Consent Form** (p. 38 of Practicum Manual). This includes critical information regarding the limits of confidentiality, the recording of sessions, and the viewing of the screening session. Clarify and respond to questions as necessary. Once the information is understood, have the client sign and date the Screening Informed Consent Form. Recording of the session must begin after this form is signed.
- ✓ Screen volunteer for eligibility for individual counseling sessions (See Screening for Eligibility Section Below).
- ✓ Have the client sign and date the Required Practicum Informed Consent Form (Appendix F) after you
 determine eligibility. Note: If you are providing telehealth services, also complete the Required Informed
 Consent for Telehealth Sessions must also be completed (p. 39 of Practicum Manual).
- ✓ Provide a copy of the signed informed consent form(s) to the faculty supervisor.
- ✓ Schedule the next appointment.

Screening for Eligibility

Prospective clients need to understand that because you are in training you have some limitations about who you can counsel. Therefore, you will need to ask them a few specific personal questions to make sure that their counseling needs are within your abilities.

- ✓ Ask if the client has had any suicidal thinking in the past 6 months. If the answer is "yes," you need to get more specific information. How recently did this occur? Was it just a fleeting thought or something they considered more seriously? For example, were the thoughts more persistent? Most importantly, did they think of a method for killing themselves?
- ✓ Ask if they have ever made a suicide attempt? If yes, when?
- ✓ Ask if they are currently in counseling or have been in the past year.

Criteria for decision-making:

Rule out participation in the sessions if the potential client reports:

- Current suicidal thinking.
- Suicidal thinking in the past 6 months that was accompanied by identification of a method.
- Past suicide attempt.
- Current involvement in counseling.
- o Diagnosis (other than depression or anxiety) that requires specialized treatment such as anorexia, schizophrenia, etc.

May be a candidate for the sessions if client has:

- o Mild suicidal thinking that occurred longer than 3 months ago (without a suicidal plan).
- o Had been in counseling, but not currently active. Example: has a counselor at home but not active during the school year.
- o CHECK with your faculty supervisor for any of the above issues or if consultation is needed.

Ongoing Screening

A client who was initially determined to be eligible for the individual counseling experience may encounter a life circumstance or make a disclosure during the course of counseling that could change his/her appropriateness in working with a counselor in training. Practicum students must consult with their faculty supervisor to determine if a referral or other specific interventions are needed. Outcomes will be determined on a case by case basis by through consultation and supervision.

Screening Procedures for On-Campus Practicum Group Counseling Sessions

Students in group practicum will be provided with information sheets that have the contact information for potential group clients. The next step is to <u>very quickly</u> schedule screening interviews to determine if they are willing and eligible to participate as a group client. This initial process is referred to as client screening. The screening procedures for group counseling sessions are as follows:

Screening for willingness based on informed consent:

Prospective group clients need to understand specific information in order to have their agreement meet the criteria of informed consent. The process of obtaining and documenting informed consent is as follows:

- ✓ At the time to be determined by the group practicum course instructor, make sure that the client understands <u>all</u> of the information contained in the **Required Screening Informed Consent Form** (p. 38 of Practicum Manual). This includes critical information regarding the limits of confidentiality, recording of sessions, and viewing of the screening session. Clarify and respond to questions as necessary. Once the information is understood, have the client sign and date the Screening Informed Consent Form. Recording of session must begin after this form is signed.
- ✓ Screen volunteer for eligibility for group counseling sessions (See Screening for Eligibility Section Below).
- ✓ Verify the volunteer is able to come to the scheduled group session day and time.
- ✓ Have the client sign and date the **Required Practicum Informed Consent Form** (Appendix F) after you determine eligibility. Note: If you are providing telehealth services, also complete the **Required Informed Consent for Telehealth Sessions** must also be completed (p. 39 of Practicum Manual).
- ✓ Provide a copy of the signed informed consent form(s) to the faculty supervisor.

Screening for Eligibility

Prospective group clients need to understand that because you are in training you have some limitations about who you can counsel. Therefore, you will need to ask them a few specific personal questions to make sure that their counseling needs are within your abilities. Some potential screening questions are listed below:

- ✓ Have you ever been in counseling before? If yes, what kind, how long ago, what was the general reason you attended?
- ✓ Have you had any suicidal ideation in the past six months? Did you have a plan?
- ✓ Will anything conflict with your ability to attend the nine (9) group sessions?
- ✓ After hearing about the group counseling process, what goals or expectations might you have for being a member in such a group?
- ✓ What reservations do you have about being in a counseling group?
- ✓ What questions do you have for me/us?

Criteria for decision-making:

Rule out participation in the group sessions if the potential client reports:

- Current suicidal thinking.
- Suicidal thinking in the past 6 months that was accompanied by identification of a method.
- Past suicide attempt.
- Current involvement in counseling.
- Diagnosis (other than depression or anxiety) that requires specialized treatment such as anorexia, schizophrenia, etc.

May be a candidate for the sessions if client has:

- o Mild suicidal thinking that occurred longer than 3 months ago (without a suicidal plan).
- o Had been in counseling, but not currently active. Example: has a counselor at home but not active during the school year.
- CHECK with your faculty supervisor for any of the above issues or if consultation is needed.

Ongoing Screening

A client who was initially determined to be eligible for the group counseling experience may encounter a life circumstance or make a disclosure during the course of counseling that could change his/her appropriateness in working with a counselor in training. Practicum students must consult with the faculty supervisor to determine if a referral or other interventions are needed. Outcomes will be determined on a case by case basis by through consultation and supervision.

Note: The above procedures may be modified for COUN 639 students who are participating as group members. Consult with your faculty supervisor.

Required Screening Consent Form for On-Campus Practicum

Indiana University of Pennsylvania – Department of Counseling and Human Development

IUP Student Name:	Date of Birth:	
Address:		
Phone (primary):	Phone (secondary):	
student only department that trains st our training program, students take a practicum is an opportunity for studer	uman Development at Indiana University of Pennsylvania is a gradual udents to be school counselors or clinical mental health counselors. I series of clinical courses where they develop counseling skills. This its to practice individual and/or group counseling skills under supervisiten consent to conduct a screening session to determine your eligib	ln sion.
recorded. I realize the purpose of suc students and viewing these recording Development faculty supervisor and o class. I understand that my identity an	nt my permission to have this screening session with a practicum study hereording is solely for training purposes of graduate counseling is will be restricted to the IUP Department of Counseling and Human graduate counseling students who are enrolled in the same practicument all recorded material will be kept strictly confidential. Upon review the recordings will be erased no later than two weeks after the encordings.	n of
someone else, the practicum student authorities, and to warn any person(s need to report instances of child abusif there is court litigation involving megive permission for the practicum studing in the scripping the scripping the scripping the scripping the scripping the scripping and H	ts to confidentiality. First, should I disclose intent of harming myself of would take steps necessary to prevent such injuries, alert proper that I stated an intention to harm. Second, the practicum student wo be he/she is made aware of as required by Pennsylvania state law. The the practicum student may be ordered to testify in court. Fourth, I can dent to release information to a specified person/agency. Fifth, if a seening session, I give permission for the practicum student to consult uman Development Faculty members as necessary. In the event that we be aware that session recordings may be released to the proper	ould nird, in t with
	d the screening process. I also grant permission for the recording to ta can contact the faculty supervisor,	ake ——
Signature of IUP Student	Date:	
Signature of Counselor Trainee	Date:	
Signature of Faculty Supervisor	Date:	

Required Informed Consent for Telehealth Sessions

In addition to the Informed Consent Document, the following consent is required for telehealth sessions. Before starting telehealth sessions, the counselor-in-training must review the information below with the volunteer.

All aspects of the initial informed consent document that you signed at the beginning of counseling hold true for telehealth sessions.

- There are potential benefits and risks of telehealth sessions (e.g. limits to client confidentiality) that differ from inperson sessions.
- Confidentiality still applies for telehealth sessions and sessions will only be recorded by the counselor-in-training after you give consent. No other individuals are permitted to record the sessions.
- All recorded sessions will be used only for supervision purposes and will be erased at the end of the semester.
- The designated telehealth platform will be used for the virtual sessions (e.g. Zoom).
- You need to use a computer with a webcam, laptop with camera and audio, or smartphone with audio capabilities during the session.
- It is important to be in a quiet, private space that is free of distractions with no other people in the room (including cell phone or other devices) during the session.
- It is important to use a secure internet connection rather than public/free Wi-Fi.
- It is important to be on time. If you need to cancel or change your telehealth appointment, you must notify the counselor-in-training in advance by phone, text, or email.
- We need a back-up plan (e.g. phone number where you can be reached) to restart the session or to reschedule it, in the event of technical problems.
- We need a safety plan that includes at least one emergency contact and the closest ER to your location, in the event of a crisis situation. We will ask for this information at the start of your first telehealth appointment.
- Confidentiality still applies for remote services. Even though we are using Zoom, any internet-based communication
 is not 100% guaranteed to be secure/confidential. I agree that the counselor-in-training, faculty supervisor, or
 Indiana University of Pennsylvania should not be held responsible if any outside party gains access to the
 telecommunication feed.
- Technical problems could occur. If the call is disrupted, both parties will try to reconnect via Zoom within 10 minutes. If the reconnection is not possible, we will work together to reschedule the session.

Your verbal assent to the counselor-in-training indicates that you have read this agreement and agree to its terms. You have had the opportunity to ask questions about this consent and these questions have been answered to your satisfaction. These matters have been fully explained to you, and you freely give consent to receive telehealth sessions from a counselor-in-training in the Department of Counseling and Human Development at Indiana University of Pennsylvania.

Client Signature (if available): OR	Date:
Counselor-in-Training obtained verbal consent from on (date) before tele-counseling services were provide	
Client Emergency Contact Information	
Name: Phone Number	.
Address:	
Counselor-in-Training Name:	Date:
Faculty Supervisor Name	Date:

Counselor-in-Training: Provides this document to volunteer client, obtains signature OR verbal consent, and completes the required information. Copy of this form gets submitted to the faculty supervisor.

Sample Volunteer Client Letter for On-Campus Practicum

In addition to the Required Practicum Informed Consent Form (Appendix F), the letter below			
explaining session participation can be given to volunteer clients. Student counselors may customize			
the letter to the practicum requirements in consultation with the course instructor.			
Date			
Dear Volunteer Client:			
Thank you for your interest in participating in our master's level counseling practicum course as a "volunteer client". You have the opportunity for valuable personal growth by making use of the counseling sessions available to you, while at the same time, contributing to the training of future counselors. Past volunteers have indicated very positive experiences by participating.			
We take your commitment to participate quite seriously and hope you do also. Many of my students travel up to 60+ miles to come to IUP for their counseling session with you, and as such, if you are unable to meet with your counselor at the appointed time, we would greatly appreciate you to contact your counselor to cancel or reschedule your appointment.			
The basic participation requirements you have agreed to are:			
A commitment to (fill in number and length of session) (fill in individual or group) counseling sessions to be conducted during the semester. You will be assigned a counselor who will arrange your appointments at mutually convenient times.			
Permit recording and observation of these recorded sessions by the course instructor and other graduate counseling class members enrolled in the practicum course.			
Our expectation is that you will have a specific issue or issues to discuss with your counselor. The concerns that volunteers have expressed in the past include but are not limited to stress, questioning of personal values, intimate relationships, and family issues.			
We encourage you to take advantage of the unique opportunity for self-improvement and prepare as you would for entering a "real" counseling session. This is an interesting and potentially useful experience for you as well as an opportunity to contribute to the training of future counseling professionals. If you have any questions, please call me at (fill in instructor's phone number).			
Sincerely,			
(Eill in Name of Dracticum Instructor)			
Course Instructor (Fill in Name of Practicum Instructor)			

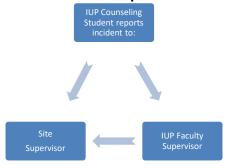
Indiana University of Pennsylvania Critical Incident Response: Sequence Documentation Policy

Directions: Critical incidents may arise at practicum and field experience sites. A critical incident is a situation that causes or has the potential to cause harm to an individual or group within the practicum or field experience setting. The critical incident requires an immediate response in order to assess and/or address the potential consequences of the incident. Some examples of critical incidents include but are not limited to: alarming behavior including student/client suicidal or homicidal indications; death of a student/client; injuries/accidents requiring medical attention; injury to student/client, IUP counseling student, or team member when on site; or any other crisis issues that occur in the practicum/field experience site. When critical incidents arise that directly involve the IUP counseling student, the policy below must be followed. The Critical Incident Response: Sequence Documentation Form must be completed within 48 hours of the incident, unless otherwise required by the faculty/site supervisors involved. An IUP student who does not comply with this policy will result in referral to the Student Issues Committee.

If a critical incident occurs at a practicum or field experience site that directly involves the IUP counseling student, the following steps must be taken.

- Step 1: In consultation with the IUP Faculty Supervisor, the IUP counseling student must follow the school or agency policies to deal with the critical incident. The assumption is that the school/agency and site supervisor are practicing in accordance with ethical standards and legal practices.
- Step 2: The IUP counseling student must immediately report the critical incident to both the:
 - 1) Site Supervisor in person or by phone and send follow-up e-mail documenting the conversation AND
 - 2) Faculty Supervisor in person or by phone and send follow-up e-mail documenting the conversation.

Step 3: The IUP Faculty Supervisor must call the Site Supervisor to discuss the critical incident.



- Step 4: The IUP counseling student and IUP Faculty Supervisor must <u>each</u> document the sequence of events related to the critical incident response using the form on the next page. The IUP Faculty Supervisor must place the completed forms in the student's practicum or field experience file.
- Step 5: The IUP Faculty Supervisor must notify the Department of Counseling and Human Development Practicum/Field

Experience Coordinator about the critical incident and provide copies of the completed critical incident documentation forms.

Step 6: The IUP Department of Counseling and Human Development Practicum/Field Experience Coordinator will notify the Department of Counseling and Human Development Chairperson (if necessary) and College Dean (if necessary) about the critical incident.

Indiana University of Pennsylvania Critical Incident Response: Sequence Documentation Form

Person Completing Report:				
Practicum/Field Experience Site:				
IUP Faculty Supervisor:	Site Supervisor:			
IUP Course Number and Name:				
Date of Incident:	Time of Incident:	_		
Brief Description of Critical Incident:				
Provide a Timeline of the Sequence of (including dates, times, and when notif	Events and Action Taken at Each Event fications were made):			
Signature of Person Completing Form:		Date:		

Indiana University of Pennsylvania Student Removal from Practicum or Field Site: Policy and Process

Directions: It is anticipated that student practicum and field placements will be successful. However, in rare instances it may be determined that a student must be removed from the practicum or field site. Some examples of reasons for possible removal include but are not limited to: site can no longer meet the practicum/field requirements or student exhibits unprofessional or unethical behavior that cannot be remediated. When these issues arise, the policy below must be followed. The required documentation contained in this policy must be completed within 48 hours, unless otherwise required by the faculty/site supervisors involved. An IUP student who does not comply with this policy will result in referral to the Student Issues Committee.

If a significant issue occurs at a practicum or field experience site that directly involves the IUP counseling student's continued placement at the site, the following steps must be taken.

Step 1: Issue identified. The student and/or Site Supervisor must inform the Faculty Supervisor about the specific situation that could impact the student's continued placement at the site. Faculty Supervisor discusses the situation with Site Supervisor and student to gather needed information.

Step 2: Faculty Supervisor determines if situation is a site issue or a student issue:

If Site Issue: If site issue is identified (e.g. school/agency not able to provide enough direct contact hours, site supervisor medical issue arises that will require site supervisor to be absent for extended period of time, site cannot meet IUP practicum/field requirements, etc.), the Faculty Supervisor will discuss the issue with the Site Supervisor and student to determine if the site issue can be resolved.

- a. If YES Student continues at site with the new corrective solution in place. Note: Student placement/work at the site may need to be paused until solution is determined. This means the accrual of hours can be suspended during the resolution. If a new Site Supervisor needs to be assigned, the student must get new site paperwork completed and submitted to the IUP Clinical Coordinator for approval.
- b. If NO Student must be removed from site.
 - i. Site Supervisor will sign practicum/field experience logs for hours accrued up to this point and will complete the practicum/field experience student evaluation.
 - ii. Faculty Supervisor will work with student to explore next steps for the practicum/field placement.

<u>If Student Performance/Professional Behavior Issue:</u> If a significant student performance or professional behavior issue is identified, the Faculty Supervisor will discuss the issue(s) with the Site Supervisor and student to determine if the student issue can be resolved.

If YES – Corrective Plan Created. Faculty Supervisor, Site Supervisor, and student will meet to discuss the specific issues and create a plan for the student to correct the performance/behavioral issues that have been identified. A follow up plan will also be created so Site Supervisor, Faculty Supervisor, and student can assess the student progress on correcting the identified issues. If issues are corrected, IUP counseling student remains at the site. If the issues are not sufficiently corrected and/or additional significant performance issues surface, item b below gets followed.

If NO – Student Removed from Site. If it is determined by the Faculty Supervisor and/or Site Supervisor that the IUP counseling student does not correct the identified issue(s) or the student behavior is assessed to be so egregious/unethical, then the IUP counseling student will be removed from the site.

Site Supervisor will sign practicum/field experience logs for hours accrued up to this point and will complete the practicum/field experience student evaluation.

Faculty Supervisor will determine: how the situation impacts the course grade, if referral to Student Issues Committee is needed, if academic integrity issue is involved, etc. All IUP Department of Counseling and Human Development, Graduate School, and University policies must be followed in this process.

Note: Documentation – In all situations above, the Faculty Supervisor and student must document the issue, sequence of events, and decisions/agreements that were made to address the issues. Site Supervisors must also complete the form if student is removed from the site. The IUP Faculty Supervisor must place the completed documentation in the student's practicum or field experience file. The IUP Faculty Supervisor must also notify the Department of Counseling and Human Development Practicum/Field Experience Coordinator about the identified field issues and provide copies of the documentation.

Step 3: The IUP Department of Counseling and Human Development Practicum/Field Experience Coordinator will notify the Department of Counseling and Human Development Chairperson (if necessary) and College Dean (if necessary) about the Identified practicum/field issues.

Policy Approved 11/20/2019

Indiana University of Pennsylvania Documentation form for Identified Site Issue or Student Practicum/Field Issue

Person Completing Report:	
Practicum/Field Experience Site:	
IUP Faculty Supervisor:Site Supervisor:	
IUP Course Number and Name	
Date(s) Issue(s) Identified	
Brief Description of Significant Site Issue or Student Performance/Profes	ssional Behavior Issue:
Provide a Timeline of the Sequence of Events and Measures Taken to Co (including dates, times, communication that was made, corrective measures)	
If Student Is Removed From the Site, Describe Student Notification, Reas and Other Pertinent Information	sons for Removal, Current Status,
Signature of Person Completing Form:	Date:

Reserving a Room for VALT Recording Sessions Using 25Live: Indiana

Please place request 48 hours before reservation to ensure it gets approved

** Schedule no more than 2 weeks in advance **

- Please confirm the desired date and time with your client before scheduling.
- Scheduling, editing, and cancelling events are all subject to approval.

**A real, live person is responsible for approving and modifying events, so please plan ahead and be considerate of others using the system.

To Sign In to 25LIVE:

Go to IUP's 25Live website: https://25live.collegenet.com/pro/iup#!/home/dash

- Click on "Sign In" in the top right corner of the page.
- Sign in using your IUP credentials.
- If you are signed in, your name will appear on the top right.

You should now be on the "dashboard."

Return to dashboard at any time by clicking "25Live Pro" in the red bar across top of page.

- From the dashboard, on the left under "Quick Search", find the box that says "Search Locations."
- Type "Stouffer" into the Search Locations box.
- Click on the star to the left of the five rooms available for recording: STOUF 207, STOUF 208, STOUF 215, STOUF 216, and STOUF 217.
- This will allow you to easily view the rooms available for VALT recording.
- Near the top of the page it says, "Select Object" and there are two drop-down search boxes. One should say "Locations" and one says "Saved Searches (optional)."
- Click on the drop-down "Saved Searches" box and select "Your Starred Locations."

This will allow you to view the schedule for only the five rooms available for VALT recording.

Above the list of rooms on the left, click "Availability Weekly" to view open times.

Click the box above the calendar that says "Include Requested" so that you do not request a time that someone

else has already requested.

Submitting an Event Request Form:

**Again, be sure to click the box above the calendar that says "Include Requested" so that you do not request a time

that someone else has already requested.**

Once you have found an available date, time, and room, you can click and drag the time you would like to

reserve. That will bring up the Event Form.

OR

Once you have found an available date, time, and room, you can click the "Event Form" button in the red bar

at the top of the page.

Fill out all the required information (marked with "required").

Please be sure to use the following information when filling out the boxes for "Event Name", "Description of

Event", and "Primary Department or Organization."

Event Name: Class (including section), the word "Recording", and your first and last initials

Ex. COUN 617-001 Recording, M.G.

Description of Event: Academic Event

Primary Department or Organization: COUN

Be sure to enter the proper date, time, and room number if starting from a blank form.

You can search your starred rooms in the locations box within the Event Form.

47

- At the bottom right-hand corner of the page, preview your request and double-check that all the information is correct.
- Click "Save" to submit.
- You will receive an email at your IUP address indicating your request was received.
- You will receive 3 total emails as your request is received (modified), then approved.

Please Note: None of the emails will specifically say the event is approved, but when you click on the event details link, it will show up as confirmed.

Editing:

- Go to your Event Form (the easiest way is using the email link you were sent when you requested the event; there is a link in all 3 emails).
- On the right side, near the top of the page, click the link that says "Edit Event."
- Edit any details needed and click "Save" at the bottom of the page.

Please Note: Edits made to your event must still be approved before they are confirmed.

Canceling:

- The system will not allow users to delete or cancel events.
- If you know you need to cancel your request, please send an email to cbarber@iup.edu and expect responses to come only during regular business hours.

Reserving a Room for VALT Recording Sessions Using 25Live: Pittsburgh East

Please place request 48 hours before reservation to ensure it gets approved

** Schedule no more than 2 weeks in advance **

- Please confirm the desired date and time with your client before scheduling.
- Scheduling, editing, and cancelling events are all subject to approval.

**A real, live person is responsible for approving and modifying events, so please plan ahead and be considerate of others using the system.

To Sign In to 25LIVE:

Go to IUP's 25Live website: https://25live.collegenet.com/pro/iup#!/home/dash

- Click on "Sign In" in the top right corner of the page.
- Sign in using your IUP credentials.
- If you are signed in, your name will appear on the top right.

You should now be on the "dashboard."

Return to dashboard at any time by clicking "25Live Pro" in the red bar across top of page.

- From the dashboard, on the left under "Quick Search", find the box that says "Search Locations."
- Type either "Pittsburgh" or "Monroeville" into the Search Locations box.
- Click on the star to the left of the three rooms available for recording: MONRV 902, MONRV 908, and MONRV 910.
- This will allow you to easily view the rooms available for VALT recording.
- Near the top of the page it says, "Select Object" and there are two drop-down search boxes. One should say
 "Locations" and one says "Saved Searches (optional)."
- Click on the drop-down "Saved Searches" box and select "Your Starred Locations."

This will allow you to view the schedule for only the three rooms available for VALT recording.

Above the list of rooms on the left, click "Availability Weekly" to view open times.

Click the box above the calendar that says "Include Requested" so that you do not request a time that someone

else has already requested.

Submitting an Event Request Form:

**Again, be sure to click the box above the calendar that says "Include Requested" so that you do not request a time

that someone else has already requested.**

Once you have found an available date, time, and room, you can click and drag the time you would like to

reserve. That will bring up the Event Form.

OR

Once you have found an available date, time, and room you can click the "Event Form" button in the red bar

at the top of the page.

Fill out all the required information (marked with "required").

Please be sure to use the following information when filling out the boxes for "Event Name", "Description of

Event", and "Primary Department or Organization."

Event Name: Class (including section), the word "Recording", and your first and last initials

Ex. COUN 617-501 Recording, M.G.

Description of Event: Academic Event

Primary Department or Organization: COUN

Be sure to enter the proper date, time, and room number if starting from a blank form.

You can search your starred rooms in the locations box within the Event Form.

50

- At the bottom right-hand corner of the page, preview your request and double-check that all the information is correct.
- Click "Save" to submit.
- You will receive an email at your IUP address indicating your request was received.
- You will receive 3 total emails as your request is received (modified), then approved.

Please Note: None of the emails will specifically say the event is approved, but when you click on the event details link, it will show up as confirmed.

Editing:

- Go to your Event Form (the easiest way is using the email link you were sent when you requested the event; there is a link in all 3 emails).
- On the right side, near the top of the page, click the link that says "Edit Event."
- Edit any details needed and click "Save" at the bottom of the page.

Please Note: Edits made to your event must still be approved before they are confirmed.

Canceling

- The system will not allow users to delete or cancel events.
- If you know you need to cancel your request, please send an email to rmuth@iup.edu and expect responses to come only during regular business hours.

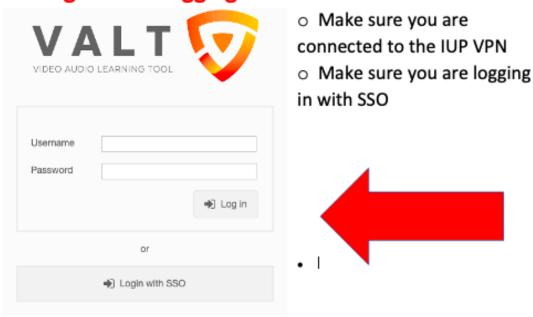
VALT Student User Guide

The following guide was designed to help students navigate the VALT system and website. This document will cover the primary sections of VALT including: how to log-in, how to record, how to review and edit clips, how to upload footage taken outside of VALT, and how to access resources to troubleshoot.

LOG-IN

- Before logging in:
 - Make sure you are either connected to the IUP Wi-Fi network or the IUP VPN. For instructions on how to access the IUP VPN, please refer here.
 - o From there, please make sure you are using google chrome for your browser.
 - Next, enter the appropriate link according to your campus:
 - Indiana: valtstf.coe.iup.edu
 - Pittsburgh East: <u>valtpe.coe.iup.edu</u>
 - Once you have accessed the appropriate website for your campus, under the general log-in, click "Log-in with SSO".
 - o This will take you to the IUP log-in page, where you should enter your credentials.
 - o Upon entering your IUP login, you should now have access to the VALT website.

Having trouble logging in?



TO GAIN ACCESS TO COUNSELING ROOMS:

 Your instructor will share with you how to gain access to the counseling rooms so that you can record sessions

OBSERVE

* * RECORDINGS CAN BE STARTED FROM A COMPUTER OR CELL PHONE DEVICE**

- Via the main menu on the left, clicking the observe tab will first present you with a list of camera feeds based on each counseling room at your particular campus. For those conducting sessions in person and on campus, the observe tab is how you will record your sessions.
- First, you must select the room that you will be using for your session.
- Once your room is chosen, the VALT website will bring up live feed from this room.
- From here, you will see a menu of options running above the feed that includes record, prepare, lock, and create sharing link.
- To record, you will press the record button which has a red circle. Before the system even begins to let you record, you must enter the necessary information when prompted. This will include:
 - Counseling student name (your name)
 - Course number and section
 - Faculty Supervisor
 - o Client initials
 - Session number
 - o Any general notes, if applicable
- Also under the information page, you will see the "sharing" tab
 - o Your instructor will inform you on whether you will use this tool
 - o Through the sharing tab, you can share recordings with your professor, supervisor, or other students.
- It is not necessary to engage with the evaluation, author, or retention tabs unless asked to do so by your instructor.
 - o For retention, the default setting will keep all videos and clips "forever". At the end of the semester, students must go into the system to manually delete all videos or clips, or set a specific date for them to be deleted in the retention section.
- At this point, you can click "start recording".
- Once you start recording, the video feed should be highlighted in red.
- If you need to briefly pause at any point, you may hit the pause button located in the menu running above the video feed. Upon being ready to resume, you may click "resume recording" to continue your recording.
 - o (Your instructor will inform you of whether this is allowed or not)
- Upon the completion of your session, you will hit "stop" from the menu running above the video feed. To ensure your click was intentional, the system will ask you again if you want to stop your recording. Click "stop" again to officially end the recording.
- Your recording will now be available under the review tab of the main menu for viewing, editing, etc.

REVIEW

This will show you all the recordings you have permission to view.

You can click on a recording and review the whole thing, add *comments* to it, or create *clips* out of parts of the recording.

Making a Clip

Making a new clip will create a separate file of a clip from a recording. The original recording remains intact.

TO USE:

- From the Review page, click on the recording. (It should start playing on a new page)
- Click on the "Tools" button located at the top of the video box (It is the scissor icon)
- Drag the two yellow triangles to select the beginning and end of your clip
- Click the "create clip" button on the left side of the recording.
- Clip will automatically be saved as your original recording name with (clip) at the end.

To rename the clip:

- Go back to REVIEW page
- Click on the pencil next to clip recording (far right when mouse hovering on clip), then select information)
- Enter the new name on the left in the box that says "Counseling student name"
- Click the save button

Adding a Comment to a Recording

Adding a new comment will put a color mark/circle at a certain time at the bottom of the video and will also put written details about your mark on the left part of the screen next to your video.

TO USE:

- Click on the recording. (It should start playing on a new page)
- Pause the recording where you would like to place a comment.
- Type in the Comment box near the bottom left of the video box
- Underneath where you type "Your message," you can change the color of the mark/comment (default is red)
- In order to use the counseling templates, you must click on the icon with three horizontal lines underneath where you type "Your message..."
- You MUST name the comment if you choose to use the counseling templates
- You may use the optional drop-down menus to highlight basic skills, individual and group skills or leave them blank according to faculty instructions
- Click "send comment" if you use the templates or simply hit the horizontal arrow (or hit the enter key) after you type your comment to send your comment without any template
- There are also two icons to the left of the template icon. The @ symbol allows you to mention other people. The paperclip symbol allows you to attach files to your comments/comment section.
- Press play on the video to see the comment

- There will now be a comment section to the left of the video box that you can use to bring up any of the comments you have added to the recording.
 - o If you click play next to your name on the comment you wish to jump to, the video will jump to that point automatically.

You can choose to either type a comment that will become highlighted in the comment section as the video plays or click on the microphone where you type and record a voice comment instead. The video will highlight a typed comment as it is reached in the video. The video will pause when it gets to a voice/spoken comment, then continue playing automatically after it is played out loud.

****IMPORTANT: COMMENTS FROM ORIGINAL RECORDING DO NOT EXIST IN NEW CLIPS*****

****MAKE CLIP FIRST, THEN ADD COMMENTS******

Deleting/Editing a Comment on a Recording

- From the Review page, click on the recording
- The comments sections will appear to the left of the video box
- Hover over the comment that you would like to delete or edit
- To edit, click the pencil icon and click the orange "Edit comment" button when you are finished.
- To delete, click on the trash can icon and click the black "Delete" button.

UPLOAD

- For those conducting sessions remotely, via zoom, etc., the upload tab via the review tab on the top right will allow you to upload your session videos to the VALT system.
- First, click the upload tab via the review tab on the right.
- Next, enter the necessary information when prompted. This will include:
 - Counseling student name (your name)
 - o Course number and section
 - Faculty Supervisor
 - Client initials
 - Session number
 - Any general notes, if applicable
- If asked by your instructor, this menu will also allow you to select those within the VALT system whom you wish to share your video with. This will most likely include your instructor, and any additional supervisors.
 - To do this, start by clicking the "sharing" tab which has the three dots next to the information tab where you entered your necessary information above.
 - Next, find the appropriate parties by using the drop-down arrows. Check the box next to their name(s) to share the recording that follows.
- It is not necessary to engage with the evaluation, author, or retention tabs unless asked to do so by your instructor.
 - For retention, the default setting will keep all videos and clips "forever". At the end of the semester, students must go into the system to manually delete all videos or clips, or set a specific date for them to be deleted in the retention section.
- Finally, under the last tab of the menu "file" you will be able to upload your video.

- Click "drop file here"
- Select your file, and click open
- o Click "upload"
- Your upload will now be available under the review tab of the main menu for viewing, editing, etc.

HELP

In the bottom left corner on the home page, you will see your profile icon. There are three small icons once you click on your larger profile icon for alerts, help and to logout. Click **HELP** which is the question mark icon to access tutorials and manuals.

For your convenience, some direct quick links are provided below:

- VALT wiki
- Training videos
- IVS Help

If you need further help beyond what is provided by VALT, contact your instructor.